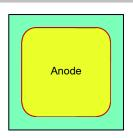
## PCFFS3065AF

# Silicon Carbide Schottky Diode 650 V, 30 A

# ON

## ON Semiconductor®

#### www.onsemi.com



## Die Information

Wafer Diameter: 6 inch
Die Size: 2,700 × 2,700 μm (include Scribe Lane)

• Metallization:

Top: Ti/TiN/AICu 4 μmBack: Ti/NiV/Ag

• Die Thickness: Typ. 200 μm

• Bonding Pad Size:

Anode: 2,100 × 2,100 µm
 Recommended Wire Bond\*
 Anode: 15mil × 2

\*Based on TO-220 package of ON Semiconductor.

## Description

Silicon Carbide (SiC) Schottky Diodes use a completely new technology that provides superior switching performance and higher reliability compared to Silicon. No reverse recovery current, temperature dependent switching characteristics, and excellent thermal performance sets Silicon Carbide as the next generation of power semiconductor. System benefits include highest efficiency, faster operation frequency, increased power density, reduced EMI, and reduced system size and cost.

#### **Features**

- Max Junction Temperature 175°C
- Avalanche Rated 180 mJ
- High Surge Current Capacity
- Positive Temperature Coefficient
- Ease of Paralleling
- No Reverse Recovery/No Forward Recovery

## **Applications**

- General Purpose
- SMPS, Solar Inverter, UPS
- Power Switching Circuits

# For Additional Product Information and Electrical Characteristics on Package

Refer to <u>FFSP3065A</u> product datasheet.

## ELECTRICAL CHARACTERISTICS ON WAFER (T<sub>C</sub> = 25°C unless otherwise noted) (Note 1)

Symbol	Parameter	Test Conditions	Min	Тур	Max	Unit
V <sub>R</sub>	Reverse Blocking Voltage	$I_R = 200 \ \mu A, \ T_C = 25^{\circ}C$	650	-	-	V
V <sub>F</sub>	Forward Voltage	I <sub>F</sub> = 30 A, T <sub>C</sub> = 25°C	1.20	-	1.75	V
I <sub>R</sub>	Reverse Current	V <sub>R</sub> = 650 V, T <sub>C</sub> = 25°C	-	-	200	μА

Product parametric performance is indicated in the Electrical Characteristics for the listed test conditions, unless otherwise noted. Product performance may not be indicated by the Electrical Characteristics if operated under different conditions.

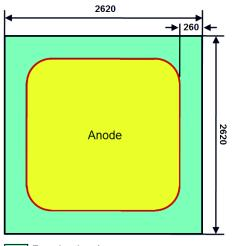
1. Tested 100% on wafer

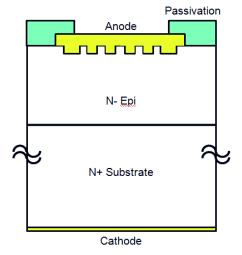
## PCFFS3065AF

## Die Layout

(Dimension: µm, except Scribe Lane)

## **Cross Selection**





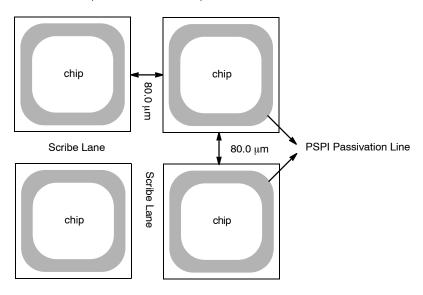
Passivation Area

### Passivation Information

- Passivation Material: Polymide (PSPI)
- Passivation Type: Local Passivation
- Passivation Thickness: 90KA

## The Configuration of Chips

(Based on 6 inch Wafer)



Sawn-on-film frame packing based on tested wafer

onsemi, ONSEMI, and other names, marks, and brands are registered and/or common law trademarks of Semiconductor Components Industries, LLC dba "onsemi" or its affiliates and/or subsidiaries in the United States and/or other countries. onsemi owns the rights to a number of patents, trademarks, copyrights, trade secrets, and other intellectual property. A listing of onsemi's product/patent coverage may be accessed at <a href="www.onsemi.com/site/pdf/Patent-Marking.pdf">www.onsemi.com/site/pdf/Patent-Marking.pdf</a>. Onsemi reserves the right to make changes at any time to any products or information herein, without notice. The information herein is provided "as-is" and onsemi makes no warranty, representation or guarantee regarding the accuracy of the information, product features, availability, functionality, or suitability of its products for any particular purpose, nor does onsemi assume any liability arising out of the application or use of any product or circuit, and specifically disclaims any and all liability, including without limitation special, consequential or incidental damages. Buyer is responsible for its products and applications using onsemi products, including compliance with all laws, regulations and safety requirements or standards, regardless of any support or applications provided by onsemi. "Typical" parameters which may be provided in onsemi data sheets and/or specifications can and do vary in different applications and actual performance may vary over time. All operating parameters, including "Typicals" must be validated for each customer application by customer's technical experts. onsemi does not convey any license under any of its intellectual property rights nor the rights of others. onsemi products are not designed, intended, or authorized for use as a critical component in life support systems or any EDA class 3 medical devices or medical devices with a same or similar classification in a foreign jurisdiction or any devices intended for implantation in the human body. Should Buyer pu

#### **PUBLICATION ORDERING INFORMATION**

LITERATURE FULFILLMENT:
Email Requests to: orderlit@onsemi.com

onsemi Website: www.onsemi.com

TECHNICAL SUPPORT North American Technical Support: Voice Mail: 1 800-282-9855 Toll Free USA/Canada Phone: 011 421 33 790 2910

Europe, Middle East and Africa Technical Support:

Phone: 00421 33 790 2910

For additional information, please contact your local Sales Representative

# **Mouser Electronics**

**Authorized Distributor** 

Click to View Pricing, Inventory, Delivery & Lifecycle Information:

onsemi

PCFFS3065AF